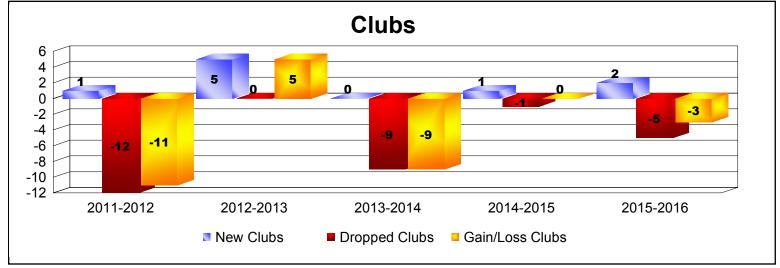
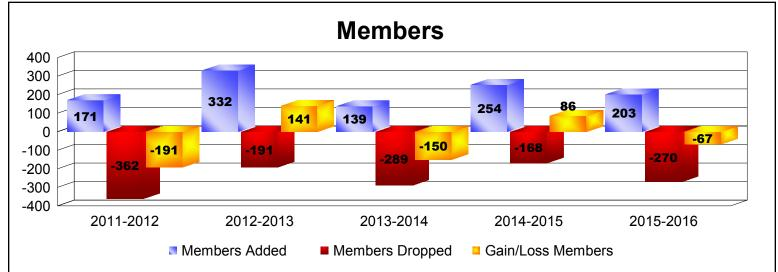
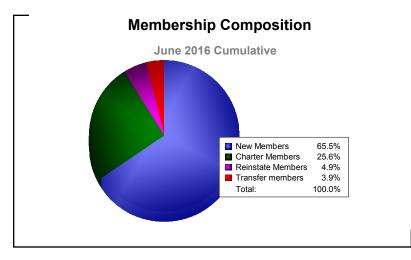
District LA 6

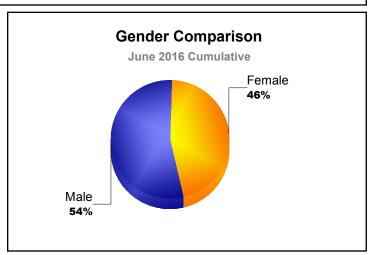
As of June 2016 Cumulative

Year	New Clubs	Dropped Clubs	Gain/ Loss Clubs	New Members	Charter Members	Reinstate Members	Transfer Members	Total Member Added	Total Members Dropped	Gain/ Loss Members
2011-2012	1	-12	-11	106	37	27	1	171	-362	-191
2012-2013	5	0	5	174	114	41	3	332	-191	141
2013-2014	0	-9	-9	133	0	3	3	139	-289	-150
2014-2015	1	-1	0	205	22	22	5	254	-168	86
2015-2016	2	-5	-3	133	52	10	8	203	-270	-67
Average	2	-5	-4	150	45	21	4	220	-256	-36









MBR0065 Page 1 of 1 9/15/2016 10:42:03AM